Aluminum Bronzes

Introduction
Applications
Representative industrial sectors in which Aluminum Bronzes are finding an
increasing number of applications
Effect of Alloying Elements
Mechanical Properties
Tensile Strength
Yield (Proof) Strength
Hardness
Ductility
Wear Resistance
Bearing and Frictional Properties
Shock Resistance
Fatigue Strength
Damping Capacity
Magnetic Permeability
Non-Sparking Characteristics
Corrosion resistance
Freedom from Oxide Flaking
Cavitation Erosion
Cast Aluminum Bronze
Wrought Aluminum Bronze
Fabrication and Welding of Aluminum Bronze
The Machining of Aluminum Bronzes
Scrap Values
Available Publications on Aluminum Bronzes, including help available on web sites.
References
Tables

Table 1 Typical Applications6

 Table 2 Typical Mechanical Property Ranges for Commercial Wrought Aluminum Bronzes

- Table 3 Typical Mechanical Properties for Commercial Cast Aluminum Bronzes
- Table 4 Corrosion Resistance Guide
- Table 5. Resistance to General Corrosion, Crevice Corrosion and Corrosion-Erosion in Flowing Seawater.
- Table 6. Cavitation Erosion in 3% NaCl (Salt) Solution
- Table 7. Cavitation Erosion Rates in Fresh Water
- Table 8. Availability of Wrought Aluminum Bronzes
- Table 9 Turning Speeds and Feed Rates for Aluminum Bronzes
- Table 10 Drilling Speeds and Feeds
- Table 11 Recommended Reaming Feeds for Aluminum Bronzes
- Table 12 Threading and Tapping Data for Aluminum Bronzes
- Table 13 Milling Data for Aluminum Bronzes
- Table 14 Aluminum Bronzes for Cold Working
- Table 15 Aluminum Bronzes for Casting
- Table 16 High Strength Aluminum Bronzes Wrought
- Table 17 High Strength Nickel-Aluminum Bronzes Wrought
- Table 18 High Strength Nickel-Aluminum Bronzes Cast
- Table 19 Aluminum Bronzes with Silicon for Low Magnetic Permeability Wrought
- Table 20 Aluminum Bronzes with Silicon for Low Magnetic Permeability Cast
- Table 21 Manganese Aluminum Bronzes, Cast

Introduction

The aluminum bronzes are a family of copper-based alloys offering a combination of mechanical and chemical properties unmatched by any other alloy series. This feature often makes aluminum bronzes the first choice — and sometimes the only logical choice — for demanding applications. What are these attributes?

Excellent strength, similar to that of low alloy steels

Excellent corrosion resistance, especially in seawater and similar environments, where the alloys often outperform many stainless steels

Favorable high temperature properties, for short or long term usage

Good resistance to fatigue, ensuring a long service life

Good resistance to creep, making the alloys useful at elevated temperatures

Oxidation resistance, for exposure at elevated temperatures and in oxidizing environments

Ease of casting and fabrication, when compared to many materials used for similar purposes

High hardness and wear resistance, providing excellent bearing properties in arduous applications

Ductility, which, like that for all copper alloys, is not diminished at low temperatures;

Good weldability, making fabrication economical

Readily machined, when compared with other high-duty alloys

Low magnetic susceptibility, useful for many special applications, and

Ready availability, in cast or wrought forms.

Applications

The aluminum bronzes comprise a wide range of compositions, and alloys can be chosen with a correspondingly wide range of properties to suit many types of duty. In fact, the mix of properties available is so varied that alloy selection needs to be carefully considered, and expert advice is always useful.



Photo 1. Centrifugally cast nickel-aluminum bronze high-pressure flange for a sub-sea weapons ejection system. Alloy C95800 was selected for this application for its combination of high yield strength (35 ksi, 241 Mpa minimum as cast), excellent seawater corrosion resistance and galvanic compatibility with mating materials. (Photo courtesy MetalTek, Inc., <u>www.metaltekint.com</u>.)



Photo 2. Clutch components for a shipboard winch, centrifugally cast in aluminum bronze alloy C95400. The inside diameter surfaces of these castings are actually metal-matrix composite structures containing non-metallic anti-wear particles, while the outer diameter is cast to net shape. Application of the continuous casting process to produce this innovative technique extended the life of the clutch component by 20-fold, and near net shape casting reduced the cost of finish machining. (Photo courtesy MetalTek. Inc., <u>www.metaltekint.com</u>.)



Photo 3. Propeller shaft seal, centrifugally cast in nickelaluminum bronze. Alloy C95800 was specified for this application for its seawater corrosion resistance, nonmagnetic properties and good anti-galling characteristics against steel (the propeller shaft). Small flats were intentionally cast into the blank, which was then cut transversely and finish machined to the proper inside diameter. Note that the outside diameter is cast to net shape and does not require further machining. (Photo courtesy MetalTek, Inc., <u>www.metaltekint.com</u>.)

Where are all these properties best employed?

Simply put, aluminum bronzes are used where other materials might fail prematurely or would be more expensive to buy or fabricate. For example, the alloys find widespread applications in chemical, petrochemical and desalination plants; in marine, offshore and shipboard hardware and equipment (**Photos 1-4**); in power generation (**Photo 5**), aircraft, automotive and railway engineering; and in the iron and steel-making, electrical manufacturing and building industries (**Photo 6**).

These areas of application are best discussed with reference to the primary service property required of the alloy, allowing for the fact that it is normally a combination of several properties that finally governs the selection of a particular material. As to the choice of product form, it is worth noting that the excellent mechanical properties obtainable from both cast and wrought aluminum bronzes makes it possible in many applications to interchange the manufacturing method in order to achieve maximum economy.



Photo 4. Nickel-aluminum bronze (alloy C95800) hub for a variable pitch naval propeller. The alloy was selected for its high strength, non-magnetic properties, cavitation resistance and galvanic compatibility with the propeller blades. Nickelaluminum bronze exhibits good anti-galling characteristics against itself, an important property in this application since the propeller blades, which are also cast in nickel-aluminum bronze, rotate within the cylindrical openings one the sides of the hub. (Photo courtesy MetalTek, Inc., <u>www.metaltekint.com</u>)



Photo 5. Wear rings for a large hydroturbine, centrifugally cast in nickel-aluminum bronze, alloy C95800. Nickelaluminum bronze was selected for these rings, which operate under a hydrostatic head as large as 400 ft (122 m), for the alloy's proven anti-galling properties and excellent galvanic corrosion resistance with respect to the austenitic stainless steel (Type 304 and Nitonic 60) rotating runner components against which the rings operate. Passive nickel-aluminum bronzes are galvanically compatible with several corrosion-resistant ferrous materials, including titanium and its alloys. Rings of the type illustrated here have achieved more than 20 years of service in the Hoover, Grand Coulee, and other dams, and

in numerous hydroturbine installations around the world. (Photo courtesy MetalTek, Inc., www.metaltekint.com.)



Photo 6. Continuous cast gear-wheel blanks, aluminum bronze, alloy C95400. This alloy, like other aluminum bronzes, is known for its high as-cast strength (35 ksi, 221 MPa YS; 85 ksi, 586 MPa UTS) and favorable anti-wear properties. Note that the gear-wheel spokes are cast as part of the blank, thereby reducing the extent of finish machining operations. (Photo courtesy MetalTek, Inc., www.metaltekint.com.)

Table 1 contains a list of typical products, both cast and wrought, manufactured from aluminum bronzes. It is by no means an exhaustive list as new applications are constantly being developed. Note that many applications are related to marine environments because of the outstanding performance of aluminum bronzes in seawater.

Table 1. Typical Applications for Aluminum Bronzes

FOUNDRY PRODUCTS

Impellers
Propellers
Shafts
Pumps & valves
Water cooled compressors
Tubesheets & other heat
exchanger parts
Channel covers
Gears & Gear blanks
Deep drawing dies
Pickling equipment
Rolling Mill equipment
Bushes

Bearings Gear selector forks Synchronizing rings Non-sparking tools Glass moulds Pipe fittings

Rudders & Propeller brackets Die-cast components Continuous cast bar & shapes Centrifugal castings

WROUGHT PRODUCTS

Drop forgings Tubesheets Tubes & Shells Pressure vessels Reaction & Distillation vessels Pipe work Wear plates Springs Bearings Fasteners Valve spindles

Chain Impellers Compressor blades Shafting Gears Non-sparking tools Non-magnetic equipment Masonry fixings Rod, bar & shapes Free hammer forgings

In addition, aluminum bronzes are extensively used as metal-sprayed or weld-deposited surfacing materials, generally over steel substrates, in order to provide wear, corrosion and sparking resistance.

Effect of Alloying Elements

In addition to aluminum, which ranges from 5% to 14% in these alloys, the alloying elements most commonly used in aluminum bronzes are nickel, iron, manganese, silicon and tin. The mechanical properties of aluminum bronze depend primarily on aluminum content; however, varying proportions of these secondary additions result in sub-classifications of the family, as described below.

The four principal types of aluminum bronzes are:

1. The low alloy, single-phase (face-centered cubic) alpha alloys containing less than 8% aluminum. These alloys have a good ductility, both hot and cold, and are well suited for cold working into tube, sheet, strip and wire. Alloys of this type containing 3% iron are single-phase at compositions exceeding 9% aluminum.

• The more highly alloyed, two-phase (duplex) alloys containing from 8% to 11% aluminum and, usually, additions of iron and nickel, for higher strength. As aluminum content is increased to between 8% and 10%, the alloys are progressively strengthened by appearance of the harder body-centered cubic beta phase, which additionally makes the bronzes more suitable for hot working and casting. Even greater strength and hardness is developed in alloys containing more than 10% Al. Such alloys are favored for specialized applications requiring superior wear resistance.

The other alloying elements mentioned earlier also modify the structure and thereby increase strength and corrosion resistance: iron improves tensile strength and acts as a grain refiner; nickel improves yield (proof) stress and corrosion resistance and has a beneficial stabilizing effect on the metallurgical structure; manganese also performs a stabilizing function.

- The copper-aluminum-silicon alloys, or silicon-aluminum bronzes. These are
 mainly alpha-phase alloys and therefore have good strength and ductility: Alloys
 having silicon contents ranging up to about 2% and aluminum to about 6% are
 known as aluminum-silicon bronzes; these alloys are stronger than unmodified
 single-phase aluminum bronzes and can be cast and hot-worked more readily.
 Like other aluminum bronzes, they have a low magnetic permeability and
 excellent resistance to shock loading. Silicon also improves machinability. The
 alloys are available in wrought and cast forms.
- The copper-manganese-aluminum alloys, or manganese-aluminum bronzes. These alloys have good castability and were, in fact, developed primarily for the manufacture of propellers. Manganese, at about 13%, is the major alloying addition in a series of manganese-aluminum bronzes in which aluminum levels range between 8 and 9%. Although not so strong as other aluminum bronzes, the alloys' foundry properties are better. They also have good resistance to impingement and cavitation and can be heat treated to give low magnetic permeability. They have excellent weldability.

Mechanical Properties

Tensile Strength

Some aluminum bronzes exhibit strengths comparable to low alloy steels and many are stronger than most stainless steels. Furthermore, the alloys retain a substantial proportion of their strength at elevated temperature, and at low temperatures, they gain strength slightly while retaining ductility. Shear strength can be estimated as being two thirds of the tensile strength.

Yield (Proof) Strength

Yield (proof) strength is a more useful property than tensile strength since it is a measure of the stress needed to cause a measurable permanent (non-elastic) deformation, *i.e.*, far lower than the stress needed to cause failure. However, yield strength is not quite so easy to measure as is tensile strength in this case because, unlike steels, copper alloys do not show a sudden "yield" deformation when stress is

increased past a critical value, so "proof strength" is a more appropriate term. Values may be given with respect to various percentages of permanent deformation; in the U.S.A., for example, yield stress for most copper alloys is expressed as the stress corresponding to 0.5% extension under load, whereas for certain high-strength alloys such as C63020, it is given as the stress corresponding to a 0.2% strain offset to the linear (Hooke's Law) portion of the engineering stress-strain curve. Comparison of values therefore needs care.

Hardness

The hardness of aluminum bronzes increases with aluminum (and other alloy) content as well as with stresses caused through cold working. Some manganese- and manganese-nickel-aluminum bronzes exhibit martensitic transformations similar to those seen in steels, but while these reactions produce higher mechanical properties, they are not generally thought of as primary strengthening mechanisms.

Ductility

Most aluminum bronzes show ample ductility to provide adequate service life and to resist fatigue. Again, values attainable vary with alloy content and amount of prior cold work. Elongation figures decrease as the alloys get harder, the ranges shown in the table below reflect this.

Product Form	Tensile strength			trength, tension	Elongation	Hardness, HR _B
1 0111	ksi	MPa	Ksi	MPa	%	
Plate	50-65	350-450	17-27	117-165	30	85
Sheet	50-120	360-830	17-27	117-700	25-8	60-100
Strip	50-145	360-1000	17-135*	117-930*	45-1	60-72**
Bar	75-100	520-690	35-50	240-350	92-80	85
Rod	60-120	410-810	30-75	240-520	64-1	29-98
Wire	60-140	410-960			67-1	
Tube	60	410	27	180	55	77 (HR _F)
Forgings	80	540	40	260	30	78

Table 2. Typical Mechanical Property Ranges for Commercial Wrought AluminumBronzes

*(0.2% offset) **(HR_{30T})

Note: These are generalizations based on most common uses. A comprehensive list of properties for UNS-listed alloys can be found at <u>http://properties.copper.org/</u>.

Table 3. Typical Mechanical Properties for Commercial Cast Aluminum Bronzes

Approx. alloy composition*:	Tensile Strength		0.5% Yield Strength		Elongation	Hardness (Brinnell)
Alloy Type	kips	N/mm ²	kips	N/mm ²	%	HB
9% AI, 3%Fe						
Aluminum	80	550	27	190	35	125
Bronze						
10%AI, 5%Ni,						
4%Fe, 1%Mn						
Nickel-	95	660	40	260	25	160
Aluminum						
Bronze						
11%AI, 4%Ni,						
4%Fe, Nickel						
Aluminum	120	830	70	470	10	230
Bronze, heat						
treated						
18%Mn, 8%Al,						
3%Fe, 2%Ni	90	600	40	270	15	220
Manganese						
Bronze						
13%AI, 4%Fe						050
(bearing						250
material)						

*Balance Cu.

Note: These values are approximate for sand-cast specimens, and properties vary with composition, section thickness, casting conditions and other variables. Centrifugal castings will produce similar properties. Values for continuous castings will be higher and those for castings made in permanent molds (die castings) will be higher still. Mechanical and physical properties of UNS alloys can be accessed at http://properties.copper.org.

Wear Resistance

From the standpoint of wear resistance, aluminum bronzes often provide excellent service in both cast and wrought forms. Metal-sprayed or welded overlay deposits of aluminum bronze on steel also provide effective wear-resistant surfaces. At the high end of the wear- and abrasion-resistance spectrum are special aluminum bronze alloys containing up to 14% aluminum, whose applications include dies for deep drawing and molds for die casting, casting of glass bottles and pressing of vinyl records. Such alloys are quite brittle and are exclusively used as overlays.

Bearing and Frictional Properties

Aluminum bronzes are used as bearing materials and heavy-duty guides where other materials would fail quickly. They thrive on heavy loads, shocks and harsh working environments and so are found in steel works, in agricultural, mining and earthmoving equipment, and as bridge bearings and other structural and architectural applications. In rotating applications, best results are usually achieved when running aluminum bronzes

against hardened surfaces. When lubrication of sliding surfaces is less than ideal, aluminum bronzes are superior to ferrous materials. Both wrought and cast alloys are used. Permanent mold (also known as gravity or low-pressure die casting) provides an excellent production method for the quantity production of such low-friction items as selector forks for gearboxes. Additional information about bronze sleeve bearings can be found at <u>http://www.copper.org/industrial/bronze_bearing.htm</u>.

Shock Resistance

Aluminum bronze alloys, and in particular the wrought products, have excellent resistance to shock provided, as always, that the material is sound, and undue stress concentrations are avoided in design.

Fatigue Strength

Aluminum bronzes possess exceptional resistance to fatigue, which is one of the most common causes of deterioration in marine engineering equipment. This property helps to give the alloys their excellent resistance to corrosion fatigue that makes them suitable for use as propellers and in pumps.

Damping Capacity

Aluminum Bronzes are twice as effective as steel in their ability to dampen vibrations.

Magnetic Permeability

Aluminum bronzes can be made with exceptionally low magnetic permeability and are therefore ideal for non-magnetic instrumentation, survey vessels, mine counter-measure craft and other marine parts where permeability must not exceed 1.05. The magnetic permeability of certain aluminum bronzes is often less than 1.01, whereas that of austenitic stainless steels can be higher than this value if excessive ferrite is present.

Non-Sparking Characteristics

Excellent non-sparking characteristics make aluminum bronzes suitable for the manufacture of tools and equipment used in the handling of explosives, in mines, petroleum and chemical plants, gas-handling equipment and similar applications.

Corrosion resistance

Aluminum bronzes can be used in environments that are far more aggressive than are tolerated by most other metals, including even copper and the brasses used for general purposes. They can provide heavy-duty service at higher temperatures, in seawater environments and in the presence of many chemicals and acids. Much useful work has been done to characterize the corrosion resistance of these alloys so that best use can be made of them.

Like many copper alloys, aluminum bronzes also resist biofouling in both fresh and saline waters. This property is useful in propellers and especially so in seawater piping

systems aboard ships and offshore platforms where, for example, fire safety systems depend on fouling-free piping for maximum flow.

Table 4. Corrosion Resistance Guide

Aluminum Bronze alloys may be considered for service with the following chemicals, particularly where there is a combination of stress and erosion, but selection must take account of the anticipated temperature, concentration and other service conditions.

Acetic Acid Acetic Anhydride	Carbolic Acid Carbon Dioxide and	Glucose Glycerin	Sewage Soaps
Acetate Solvents Acetone	Carbonic Acid Carbon Tetrachloride	Glycerol Hydrocarbon Gases	Sodium Bisulphate Sodium Carbonate
Alcohols Aldehydes	Caustic Potash Caustic Soda	Hydrochloric Acid Hydrofluoric Acid	Sodium Chloride Sodium Hypochlorite
Aluminum Chloride Aluminum Fluoride Aluminum Hydroxide	Chlorine (dry) Chloroform Citric Acid	Hydrogen Inert Gases Lactic Acid	Sodium Nitrate Sodium Silicate Sodium Sulfate
Aluminum Sulfate	Coal Tar	Magnesium Chloride	Sodium Sulfide
Ammonia (dry) Amyl Chloride Asphalt Barium Chloride Benzole Borax Boric Acid Brine	Coal Tar Solvents Copper Sulfate Esters Ethers Fats Fatty Acids (Oleic, Palmytic, Stearic) Fluosilicic Acid	Mineral Oils Naphthenic Acids Nickel Sulfate Nitrogen Oxalic Acid Oxygen Paints Petroleum products	Sulfur Sulfuric Acid Sulfurous Acid (moist SO ₂) Tannic Acid Tartaric Acid Trichlorethylene Tri-Sodium
Bromine (dry) Calcium Chloride Calcium Hydroxide Calcium Hypochlorite Cane Sugar Liquors	Formaldehyde Formic Acid Freon Fuel Gases Gelatin	Phosphoric Acid Pickling solutions Potassium Sulfate Refrigeration Gases Seawater	Phosphate Zinc Chloride Zinc Sulfate

Freedom from Oxide Flaking

The outstanding corrosion resistance of aluminum bronzes in marine and chemical processing environments is due to the formation of an intrinsic, thin but tough adherent film of aluminum oxide. This film is self-healing and, once formed, prevents further

oxidation and consequently eliminates the exfoliation of oxides so often encountered with ferrous alloys. This property, combined with the alloys' corrosion resistance and creep and fatigue properties at elevated temperature makes aluminum bronzes ideal for high temperature service. The aluminum bronzes have excellent resistance to stress corrosion cracking and corrosion fatigue; in fact, some alloys are especially chosen for these attributes. They are also rarely, if at all, susceptible to pitting and are generally far more resistant to selective attack than brasses.

Because strength is comparable to many ferrous alloys, it is possible, without radical redesign, to substitute aluminum bronzes where even mild corrosion of ferrous components is a potential problem. This applies particularly in critical areas of plant operation such as pumps and valves. **Table 5** gives a comparison of the resistance to corrosion of various ferrous and non-ferrous alloys.

Alloys				Crevice Corrosion		Erosion- Corrosion Resistance	
	mil/yr	mm/yr	mil/yr	mm/yr	ft/s	m/s	
Wrought Alloys							
Phosphorus							
deoxidized	1.6	0.04	0.9	<0.025	6	1.8	
copper							
Admiralty brass	2	0.05	<2	<0.051	10	3	
Aluminum brass	2 2	0.05	2	0.051	13	3.9	
Naval brass	2	0.05	6	0.15	10	3	
High tensile brass	7	0.18	29	0.74	10	3	
90/10 copper- nickel	1.6	0.04	<1.6	<0.04	12	3.7	
70/30 copper- nickel	0.9	0 023	<0.9	<0 023	15	4.6	
5% aluminum bronze	2.3	0.06	<2.3	<0.058	14	4.3	
8% aluminum bronze	2	0.05	<2	<0.051	14	4.3	
9% aluminum bronze	2.3	0.06	2.9	0.074	15	4.6	
Nickel aluminum bronze	2.9	0.074	<20	<0.5			
Aluminum- silicon bronze	2.9	0.074	2.9	<0.074	8	2.4	
17% Cr stainless steel	<0.9	<0.023	200	5.1	>30	>9	

Table 5. Resistance to General Corrosion, Crevice Corrosion and Corrosion-Erosion in Flowing Seawater

A		10,000	0.0	0.00	× 00	
Austenitic	<0.9	<0.023	0.9	0.23	>30	>9
stainless steel						
304						
Austenitic	0.9	0.023	0.4	0.1	>30	>9
stainless steel						
316						
Monel	0.9	0.023	1.8	0.5	>30	>9
Cast Alloys:						
Leaded Red	1.6	0.04	<1.6	<0 04	12	3.7
Brass						
Red Brass	0.9	0.023	<0.9	<0.023	20	6.1
(Gunmetal)						
High tensile	8.7	0.22	0.9	0.23	8	2.4
brass						
Aluminum	2.9	0.074	<2.9	<0.074	15	4.6
bronze						
Nickel-	2.9	0.074	2	<0.51	14	4.3
aluminum						
bronze						
Manganese-	2.1		140	3.6	14	4.3
aluminum						
bronzes		0.053				
Austenitic cast	2.7	0.069	0	0	>20	>6
iron (AUS 202)						
Austenitic	0.9	< 0.023	9	0.23	>30	>9
stainless steel	-		-	_		-
304						
Austenitic	0.9	<0.023	4.5	0.11	>30	>9
stainless steel						
316						
3% or 4% Si	0.9	0.023	1.8	0.5	>30	>9
Monel						-

Notes:

'Self-corrosion rate: For general long-term use over several years, a reasonable design value is 0.2 mil (0.05 mm) per year, but, under ideal conditions for nickel-aluminum bronze in seawater, a black film slowly forms, which reduces the corrosion rate in accordance with an equation of the form:

Corrosion rate = kt^{-0.2}

Impingement resistance: a maximum of 14 ft/s (4.3 m/s) is an appropriate design value for aluminum bronzes used in pipe systems carrying clean flowing seawater.

When *Crevice corrosion* occurs in nickel aluminum bronze, it takes the form of selective phase de-alloying and is usually of little practical significance since it has only a minimal effect on the surface finish. Crevice corrosion of austenitic stainless steels 304 and 316, although shallower, takes the form of pitting with consequent serious deterioration of surface finish.

The data in **Table 5** are taken from U.K. Defense Standard 01/2 *Guide to Engineering Alloys Used in Naval Service: Data Sheets*. The figures for general corrosion rate and crevice corrosion were determined using samples fully immersed beneath rafts in Langstone Harbor for one year. General corrosion results were provided by freely exposed specimens; crevice corrosion results by specimens held in Perspex jigs providing crevice conditions between the metal sample and the Perspex. The corrosion/erosion resistance tests were carried out using the Brownsdon and Bannister test, the specimens were fully immersed in natural sea water and supported at 140°F (60°C) to a submerged jet, 0.016 in (0.4 mm) diameter placed 0.04-0.08 in (1-2 mm) away, through which air was forced at high velocity. The minimum sea water velocity required to produce erosion-corrosion under service conditions was estimated from the minimum air jet velocity required to produce erosion-corrosion in a fourteen-day test, and on the basis of known service behavior of some of the materials.

Cavitation Erosion

Nickel-aluminum bronze has a greater resistance to cavitation erosion than cast steel, Monel alloys and the 400 and 300 series stainless steels. By the same token, it has excellent resistance to impingement attack by gas bubbles. These characteristics make it particularly suitable for propellers, pump impellers, casings and turbine runners, enabling long service lives and optimum operating efficiency. Although more resistant to impingement attack by abrasive substances than gray cast iron and gunmetal, the aluminum bronzes are more vulnerable in this regard than cast steel and stainless steels. Filtration is sometimes necessary, therefore, in the case of high-speed pumps requiring the otherwise good corrosion and cavitation-erosion resistance properties of aluminum bronze but which have to handle water badly contaminated by suspended solids such as sand or other abrasives.

Tables 6 and 7 present comparisons of cavitation erosion of various ferrous and nonferrous alloys in fresh water and in 3% NaCl (salt) solution.

Table 6. Cavitation Erosion in 3% NaCl (Salt) Solution

Material	Depth of Attack
Nickel-aluminum bronze	0.01 mil (0.025 mm) in 7 hours
Austenitic stainless steel 321	0.12 mil (0.305 mm) in 7 hours
High-tensile brass	0.11 mil (0.280 mm) in 6 hours

Material	Cavitation-Erosion Ra	
Materia	in ³ /h	mm³/h
Nickel-aluminum bronze	0.0037	0.6
Aluminum bronze	0.0049	0.8
Manganese-aluminum bronze	0.0092	1.5
High tensile brass	0.0287	4.7
Gunmetal	0.0299	4.9
Monel K500 (cold drawn)	0.0171	2.8
Monel K500 (aged)	0.0073	1.2
Austenitic stainless steel 321	0.0104	1.7
Austenitic stainless steel 316	0.0104	1.7
Cast martensitic stainless steel 420	0.0104	1.7
Cast austenitic stainless steel 347	0.0061	1.0
Spheroidal-graphite cast iron	0.0079	1.3
Ni-resist iron	0.0269	4.4

Table 7. Cavitation Erosion Rates in Fresh Water

Cast Aluminum Bronze

Aluminum bronze castings are produced by the recognized techniques of sand, shell, permanent mold (low-pressure die), ceramic, investment, centrifugal and continuous casting. The size of castings ranges from tiny investment cast components to very large propellers weighing 70 tons. Standard compositions of cast aluminum bronzes are shown in **Table 12**.

One of the very attractive characteristics of aluminum bronzes is that, due to their short cooling range, they solidify compactly, as do pure metals. This means that, provided defects are avoided, the metal is inherently sound, more so than alloys such as gunmetal (tin bronze, UNS C90500) which may be porous unless cooled very rapidly.

The alloy's short freezing range means that adequate feeding is required as the metal solidifies. It is also essential to prevent the aluminum oxide dross on top of the liquid metal from becoming entrapped in the castings during pouring. Avoiding internal defects therefore requires a certain degree of care, although foundries with the required expertise routinely produce castings of very high integrity.

Because aluminum bronze is often selected for critical applications, it is important that casting be well designed so as to achieve best results. Consultation with an experienced founder is essential at a relatively early stage of design development. Publications are available that are helpful in the initial design work and give a good basis for consultation between the designer and the founder.

Many duplex alloy castings may be heat treated to improve the microstructure of the alloy, giving better corrosion resistance and higher strength for only a slight reduction in ductility. The treatment recommended is to soak at 1220°F (660°C) and cool in still air.

The time at temperature depends on casting size and section thickness but is on the order of two hours. This treatment is used only for the most critical of applications.

Wrought Aluminum Bronze

A wide variety of wrought products are made in aluminum bronze alloys, including forgings, rod, bar, section (profile), flat, sheet, strip and plate, filler rod and wire. An indication of this variety is given in **Table 8**. Material can be chosen from the compositions that are given in **Table 14** but manufacturers or distributors will advise the most suitable alloy for selection.

Table 8. Availability of Wrought Aluminum Bronzes

Product Form	English	Metric
Plate, sheet, strip, up to 4000 kg	0.02 to 5 in	0.5 to 127 mm
Bar, rod, section	0.3-8 in diameter	7 to 200 mm diameter
Wire		Size and weight per spool by arrangement
Tube and hollow bar	Up to 4 in diameter, 0.4 in wall thickness. Hollow bar up to 20 in diameter	Up to 108 mm diameter, 9.5 mm wall thickness. Hollow bar up to 500 mm diameter
Welded tube	By arrangement	By arrangement
Forgings	Size and maximum weight by arrangement	Size and maximum weight by arrangement

Billets from which wrought products are made continuously to ensure freedom from entrapped oxide defects, which would carry through to the final product. These billets are then hot worked by conventional methods such as extrusion, rolling or forging. Rolling, extrusion and rotary forging produce sections that are to final or near final dimensions and reduce the need for costly machining. This provides very useful design flexibility.

Forgings are produced either freehand in simple shapes and to relatively wide tolerances, or in closed dies to close tolerances if the quantity required justifies the initial cost of the die. Hot pressing, stamping and other methods are used to produce flanged shafts, nuts and bolts.

Fabrication and Welding of Aluminum Bronze

The ductility and weldability of aluminum bronzes lends it to weld fabrication of preformed sections to produce items such as pressure vessels and pipes. One attractive feature of the aluminum bronzes is that it is possible to incorporate castings

as well as forgings in a fabricated assembly. The single-phase alloys are easier to cold work than the complex alloys and are therefore less expensive to roll into shape. The complex alloys are, however, stronger and are less sensitive to the stresses resulting from the heating and cooling cycles caused by welding.

Gas shielded arc welding (GTAW, GMAW) is the most popular method for welding aluminum bronze. Depending on strength requirements, filler metals will either conform to AWS 5.7 grades ER CuAl-A1 (moderate strength, used for weld overlay and metallizing to repair bearing and corrosion-resistant surfaces, and not intended for joining); ER CuAl-A2 (intermediate strength, for joining aluminum bronze fabrications, joining a wide variety of dissimilar metals, casting repair, general maintenance and galvanized sheet fabrication), or ER CuAl-A3, (high strength, mainly used to weld aluminum bronze castings of similar composition and for build-up and repair of bearing surfaces).

To avoid possible effects of mixed microstructures in the weld bead and heat affected zone, post weld heat treatment may be recommended for complex alloys. There will, for example, be an improvement in corrosion resistance after soaking weld fabrications at 1220°F (660°C) and cooling in still air.

The Machining of Aluminum Bronzes

Aluminum bronze should be considered as a bronze with mechanical properties similar to those of a high-grade steel. While the alloys are not free cutting (Type I chip behavior), they do not present inordinate machining difficulties. It will be appreciated that to ensure the most economical production, materials of this caliber require correct machining methods. Although many machine shops have developed their own standard practice to suit their particular requirements, the following notes will serve as a general guide for machining aluminum bronzes.

Most duplex aluminum bronzes (including UNS C61800, C62300, C62400, C62500, C63000, C63020 and C63200) exhibit Type II chip-forming behavior. Type II chips are short and curled or serrated, and metals that produce them can be processed on automatic screw machines and high-speed machining centers in many instances. Deep drilling and tapping may require greater care.

The alpha aluminum bronzes (C61000, C61300, C61400) generate Type III chips, which are long and stringy or tangled, and somewhat "gummy". Metals of this type are generally not recommended for automatic screw machine production.

Definite values for maximum feeds, speeds and depth-of-cut cannot be stated since these are influenced by several factors; the equipment being used, the operator, and his experience in handling the material. On the other hand, the various recommendations given below may be taken as representing a reliable average, offering maximum production with reasonable tool life and efficiency. Little distortion normally occurs on machining, but in cases where dimensions are critical it may be useful to carry out a stress relief heat treatment of one hour at 660°F (350°C) prior to final machining.

Turning

The use of tungsten carbide tipped tools is considered desirable. It is most important that the work should be held rigidly and that tools should be properly supported, with minimum overhang from the tool post. To obtain the best results, equipment must be kept in good condition, as excessively worn headstock bearings and slides will give rise to tool chatter and rapid tool breakdown. The first roughing cut on a casting should be deep enough to penetrate the skin, and a steady flow of soluble oil is essential for both roughing and finishing cuts. The work must be kept cool during precision machining; if it is allowed to heat up, difficulty will be experienced in maintaining accuracy.

Suitable designs for tungsten carbide roughing and finishing tools are illustrated in **Figure 1**, and speeds and feeds recommended for use with these tools are given in **Table 9**. High efficiency with carbide tipped tools is attained by using a light feed, a moderately heavy depth of cut and the highest cutting speed consistent with satisfactory tool life.

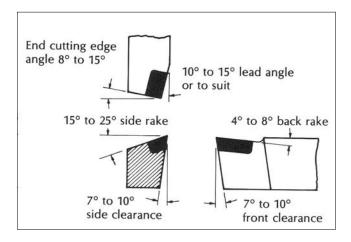


Figure 1. Cutting Tool Geometry for Machining Aluminum Bronzes

Table 9.	. Turning Speeds and Feed Rates for Aluminum Bronzes (Type II C	hips)
----------	---	-------

	Surface Speed	Roughing Feed	Finishing Feed
HSS Tooling	150-300 sfm	2-8 mil/rev	2-3 mil/rev
_	46-92 m/min	51-203 µm/rev	51-76 µm/rev
Carbide Tooling	400-600 sfm	2-8 mil/rev	2-3 mil/rev
_	122-183 m/min	51-203 µm/rev	51-76 µm/rev

Drilling

Since aluminum bronze is hard, close grained and (except for some alpha alloys) free from the "stringy" characteristics of copper, a fine quality drilled finish is obtainable. The best results are achieved with high-speed steel (HSS) drills ground with negative rake at an included angle of 100° to 110°. Straight-fluted drills will give a fine surface finish. Binding in the hole can be overcome by grinding the drill very slightly off center, thereby providing additional clearance. Where countersinking is required, a counterboring tool will give the best results. If a counterboring tool is not available, it may be preferable to carry out countersinking before drilling. A coolant must be used, especially with the harder grades, and overheating must be avoided. Medium speeds and moderate feeds give the best results.

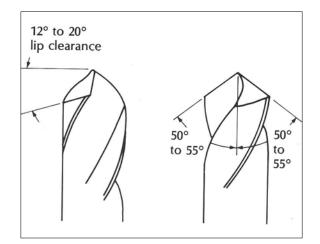


Figure 2. Drill Geometry for Aluminum Bronzes

Table 10. Drilling Speeds And Feeds For Aluminum Bronzes

Material	Clearance Angle	Drill Point Angle	Cutting Edge	Speed	Feed
		1.100	Flatten to 0°	75-250 sfm	2-30 mil/rev
Type II Alloys	12°-15°	118°	Rake	23-76 m/min	0.05-0.76 mm/rev

Reaming

Normal reaming practice is not suitable for aluminum bronze, although excellent results can be obtained. A simple "D" bit made up with a tungsten carbide insert will maintain the closest limits and produce a highly finished bore. Approximately 0.005 in (0.12mm) of metal should be removed. Adjustable-type reamers with carbide inserts can also be used, and it will be found that chatter is eliminated if a reamer having an odd number of inserts is chosen. Fluted reamers are less prone to chatter, an important consideration with tough short-chip (Type II) alloys. A rake angle (hook) of 5° is used for both Types II and III alloys. It is important that cutting tools be lapped to a fine finish. Avoid undue heating and use coolant. A left-hand spiral type is to be preferred for hand reaming.

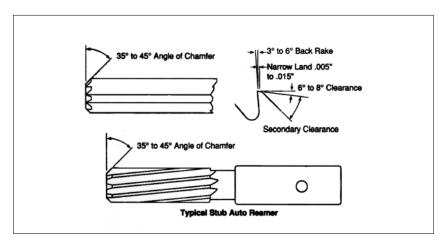


Figure 3. Reaming Geometries for Aluminum Bronzes

Hole Diameter	Feed	Depth of Cut
<0.125 in	0.010 in/rev	0.003-0.004 in
<3.2 mm	0.25 mm/rev	0.08-0.10 mm
0.125-0.375 in	0.010-0.016 in/rev	0.004-0.007 in
3.2-9.5 mm	0.25-0.41 mm/rev	0.08-0.18 mm
>0.375 in	0.016 in/rev	0.007-0.015 in
>9.5 mm	0.41-0.91 mm/rev	0.18-0.38 mm

Tapping

For hand tapping where the quantity of work or nature of the part does not permit use of a tapping machine, regular commercial two- and three-flute high-speed steel taps should prove satisfactory. The rake should be correct for the metal being cut and the chamfer should be relatively short, so that work-hardening or excess stresses do not result from too many threads being cut at the same time.

High-speed steel taps with ground threads are used in machine tapping. In instances where the threads tend to tear as the tap is being backed out, a rake angle should be ground on both sides of the flute.

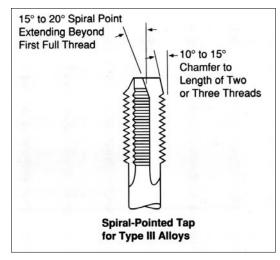


Fig 4. Recommended Tap Geometry for Aluminum Bronzes

Table 12.	Threading and	Tapping Data fo	r Aluminum Bronzes
-----------	---------------	------------------------	--------------------

Material	Tap Rake Angle	Die Chamfer	Lineal Threading or Tapping Speed
Type II Alloys	5°-8°	10°-15°	50-90 sfm
		two or three threads	15-27 m/min

Hard, multiphase (Type II) aluminum bronzes require intermediate rake angles (12° to 17°). For aluminum bronzes that produce tough, stringy chips, spiral pointed taps with two or three flutes are preferred for tapping through holes or blind holes drilled sufficiently deep for chip clearance. These taps produce long, curling chips, which are forced ahead of the tap. Larger (17° to 25°) rake angles are required for these Type III alloys. Spiral fluted bottoming taps can be used for machine (and hand) tapping of blind holes. The speeds indicated in **Table 12** are based on the use of taps to produce fine

to moderate pitch threads. Appreciably lower speeds should be used for coarse pitch threads, and speeds should be reduced by about 50% if carbon steel taps are used.

If the work is allowed to overheat, a re-tapping operation may be necessary. The use of a tapping compound having a high tallow content will prevent binding in the case of softer grades, and will prevent cracking of the work in the harder grades.

Milling

Milling data for aluminum bronzes is given in **Table 13** and are depicted graphically in **Figure 5**. Hard (Type II) aluminum bronzes generally require smaller rake angles from those used with ductile Type III alloys. Small-diameter cutters should be ground with radial teeth (0° rake) for these alloys. Recommended milling speeds can be as high as 200 sfm (61 m/min). Recommended feeds range from 0.016 to 0.022 in/rev (0.4 to 0.56 mm/rev) per tooth for spiral cutters and from 0.010 to 0.022 in/rev (0.25 to 0.56 mm/rev) per tooth for end mills. Speeds and feeds will depend upon the job and machining conditions, but the work must not be "forced", or tearing and chipping may result.

For long-chip Type III alloys, milling cutters with tooth spacing no finer than four to eight teeth per inch will facilitate chip removal. Combined cutters can also be used, but teeth should be interlocked to prevent chips from collecting between cutter elements. Generous rake angles and adequate clearance should be provided on face-, side- and end-milling cutters to prevent burnishing of the workpiece. Up to 15° clearance can be incorporated on tooth sides in side and face cutters and on tooth ends in end cutters. A radial undercut will prevent tooth edges from dragging along the workpiece. Cutting edges should be finely polished and/or coated to reduce loading.

Undue heating must be avoided and a coolant should be used. Good results can be achieved by employing standard steel practice. Soluble-oil coolants are satisfactory for these alloys. Mineral oils containing about 5% lard oil can also be used.

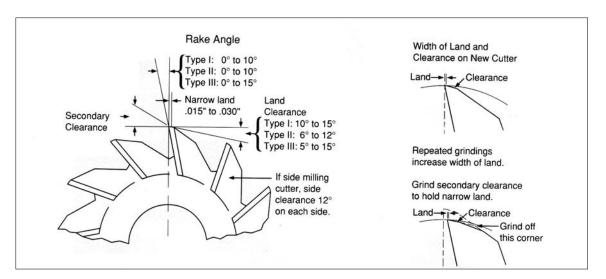


Fig 5. Recommended Milling Cutter Geometries for Aluminum Bronzes

Alloy	Rake Angle	Clearance Angle	Land	Surface Speed
Type II Alloys	0°-10°	5°-15°	1.015-0.030 in	150-200 sfm
.,,,,,,,,,,,,,,,,,,,,,,,,,,,,,,,,,,,,,,	0 10		0.38-0.76 mm	46-61 m/min

Grinding

All grades of aluminum bronze can readily be given an excellent ground finish, and even the softer grades will not clog the grinding wheel. Again, a coolant must be used and overheating must be avoided. A bauxite type wheel gives satisfactory results and the grades recommended for particular operations are 30 grit for roughing; 46 grit for general purposes; and 60 grit for fine finish work. Since aluminum bronze is non-magnetic, it cannot be finished using a magnetic chuck.

Further information on the machining of aluminum bronzes and other copper alloys is available in the CDA publication, *Copper Rod Alloys for Machined Products* and in CDA-UK <u>Technical Note TN44 Machining Copper and Its Alloys</u>.

Scrap Values

The scrap value of aluminum bronze chips (swarf) is relatively high provided that it is kept clean and segregated from other alloys, particularly steels. As with all copper alloys, high scrap value helps offset machining costs and should be considered when costing component manufacture.

Table 11. Aluminum Bronzes for Cold Working

wrought one Aneys with less than 0% aluminum										
UNS No.	Cu (Incl. Ag)	Pb	Fe	Ni (Incl. Co)	AI	Mn	Si	Zn	Sn	Other Named Elements
C60800 ⁽¹⁾	Rem.	.10	.10	_	5.0-6.5	_		—		.02–.35As
C61000 ⁽¹⁾	Rem.	.02	.50	_	6.0-8.5		.10	.20	_	_
C61300 ⁽²⁾		.01	2.0–3.0	.15	6.0–7.5	.20	.10	.10 ⁽³⁾	.20– .50	.015P
C61400 ⁽¹⁾		.01	1.5–3.5	_	6.0-8.0	1.0	_	.20	_	.015P
C61500 ⁽¹⁾	Rem.	.015	—	1.8–2.2 ⁽⁴⁾	7.7–8.3	_		—		—
C61550 ⁽¹⁾	Rem.	.05	.20	1.5–2.5 ⁽⁴⁾	5.5–6.5	1.0			.05	.8Zn
C61800 ⁽¹⁾	Rem.	.02	.50–1.5	_	8.5– 11.0	_	.10	.02		_
C61900 ⁽¹⁾	Rem.	.02	3.0–4.5	_	8.5– 10.0	_		.8	.6	_

Wrought UNS Alloys with less than 8% aluminum

European Alloys

CuAl5As	Rem		4.0-6.5			0.1-0.4As
CuAl8Fe3	Rem	1.5-3.5	6.5-8.5			

⁽¹⁾Cu + Sum of Named Elements, 99.5% min.
 ⁽²⁾Cu + Sum of Named Elements, 99.8% min.
 ⁽³⁾When the product is for subsequent welding applications and is so specified by the purchaser, Cr, Cd, Zr and Zn shall each be .05% max.
 ⁽⁴⁾Fe content shall not exceed Ni content.

Table 12. Aluminum Bronzes for Casting

UNS Alloys										
Copper Alloy No.	Cu	Pb	Fe	Ni (incl. Co)	AI	Mn	Mg	Si	Zn	Sn
C95200	86.0 min ⁽¹⁾	_	2.5– 4.0	_	8.5–9.5	_	_	_	_	-
C95210	86.0 min ⁽¹⁾	.05	2.5– 4.0	1.0	8.5–9.5	1.0	.05	.25	.50	.10
C95220	Rem ⁽²⁾	-	2.5– 4.0	2.5	9.5–10.5	.50				-
C95300	86.0 min ⁽¹⁾		.8–1.5	_	9.0–11.0	_				
C95900	Rem. (2)		3.0– 5.0	.50	12.0–13.5	1.5				_

European

CuAl9-C	88.0-92.0	1.2	1.0	8.0-10.5	0.50		1
CuAl10Fe2-C	83.0-89.5	1.5-3.5	1.5	8.5-10.5	1.0		

⁽¹⁾Cu + sum of named elements, 99.0% min. ⁽²⁾Cu + sum of named elements, 99.5% min.

Table 13. High Strength Aluminum Bronzes — Wrought

UNS Alloys

UNS Alloy No.	Cu ⁽¹⁾ (Incl.Ag)	Pb	Fe	Ni (Incl Co)	AI	Mn	Mg	Si	Zn	Sn
C62200 ⁽¹⁾	Rem.	.02	3.0-4.2	—	11.0–12.0	_		.10	.02	_
C62300 ⁽¹⁾	Rem.		2.0-4.0	1.0	8.5–10.0	.50		.25		.6
C62400 ⁽¹⁾	Rem.		2.0–4.5		10.0–11.5	.30		.25	_	.20
C62500 ⁽¹⁾	Rem.		3.5–5.5	—	12.5–13.5	2.0		_	_	_
C62580 ⁽¹⁾	Rem.	.02	3.0–5.0	—	12.0–13.0	_		.04	.02	—
C62581 ⁽¹⁾	Rem.	.02	3.0–5.0	_	13.0–14.0	_		.04	.02	_
C62582 ⁽¹⁾	Rem.	02	3.0–5.0		14.0–15.0			.04	.02	—

European

CuAl10Fe1	Rem		0.5-1.5		9.0-10.0	_	_	_		_
CuAl10Fe3Mn2	Rem	—	2.0-4.0	—	9.0-11.0	1.5-		—	—	—
						3.5				

⁽¹⁾Cu + Sum of Named Elements, 99.5% min.

Table 14. High Strength Nickel-Aluminum Bronzes — Wrought

UNS

Copper Alloy No.	Cu ⁽¹⁾ (Incl.Ag)	Pb	Fe	Ni (Incl Co)	AI	Mn	Si	Zn	Sn	Other Named Elements
C63000 ⁽¹⁾	Rem.	_	2.0-4.0	4.0–5.5	9.0–11.0	1.5	.25	.30	.20	—
C63010	78.0 min. ⁽²⁾		2.0–3.5	4.5–5.5	9.7–10.9	1.5	—	.30	.20	—
C63020 ⁽¹⁾	74.5min.	.03	4.0–5.5	4.2–6.0	10.0–11.0	1.5	-	.30	.25	0.20Co, 0.05Cr
C63200 ⁽¹⁾	Rem.	.02	3.5–4.3 ⁽³⁾	4.0-4.8	8.7–9.5	1.2–2.0	.10			—
C63280	Rem.	.02	3.0-5.0	4.0–5.5	8.5–9.5	.6–3.5		_		_
C63380	Rem.	.02	2.0-4.0	1.5–3.0	7.0-8.5	11.0–14.0	.10	.15		—

European

CuAl9Ni3Fe2	Rem		1.0-3.0	2.0-4.0	8.0-9.5				—	—
CuAl10Ni5Fe4	Rem		3.0-5.0	4.0-6.0	8.5-11.0	—		_	_	_
CuAl11Fe6Ni6	Rem.	_	5.0-7.0	5.0-7.0	10.5-	—	_	_		—
					12.5					

⁽¹⁾Cu + Sum of Named Elements, 99.5% min.
 ⁽²⁾Cu + Sum of Named Elements, 99.8% min.
 ⁽³⁾Fe content shall not exceed Ni content.

Table 15. High Strength Nickel-Aluminum Bronzes — Cast

U	Ν	S
---	---	---

UNS Alloy No.	Cu	Pb	Fe	Ni (incl. Co)	AI	Mn	Mg	Si	Zn	Sn	Other Named Elements
C95400	83.0 min ⁽¹⁾	—	3.0–5.0	1.5	10.0–11.5	.50	_	_	_	_	_
C95410	83.0 min ⁽¹⁾	—	3.0–5.0	1.5–2.5	10.0–11.5	.50	_	_	—	—	—
C95420	83.5 min ⁽¹⁾	—	3.0-4.3	.50	10.5–12.0	.50	_	_	—	—	—
C95500	78.0 min ⁽¹⁾	—	3.0-5.0	3.0–5.5	10.0–11.5	3.5	_	_	—	—	—
C95510	78.0 min ⁽²⁾	—	2.0–3.5	4.5–5.5	9.7–10.9	1.5			.30	.20	—
C95520	74.5 min ⁽¹⁾	.03	4.0–5.5	4.2–6.0	10.5–11.5	1.5		.15	.30	.25	.20Co .05Cr
C95800	79.0 min ⁽¹⁾	.03	3.5-4.5 ⁽³⁾	4.0-5.0 ⁽³⁾		.8–1.5		.10		_	_
C95810	79.0 min ⁽¹⁾	.10	3.5-4.5 ⁽³⁾	4.0-5.0 ⁽³⁾	8.5–9.5	.8–1.5	.05	.10	.50	_	
C95820	77.5 min ⁽⁴⁾	.02	4.0-5.0	4.5–5.8	9.0–10.0	1.5		.10	.20	.20	_
F undador											

European

CuAl10Ni3Fe2-C	80.0-86.0	1.0-3.0	1.5-4.0	8.5-10.5	2.0			
CuAl10Ni5Fe5-C	76.0-83.0	4.0-5.5	4.0-6.0	8.5-10.5	3.0			
CuAl11Fe6Ni6-C	72.0-78.0	4.0-7.0	4.0-7.5	10.0-12.0	2.5			

 $^{(1)}$ Cu + sum of named elements, 99.5% min. $^{(2)}$ Cu + sum of named elements, 99.8% min. $^{(3)}$ Fe content shall not exceed Ni content. $^{(4)}$ Cu + sum of named elements, 99.2% min.

Table 16 Aluminum Bronzes With Silicon for Low Magnetic Permeability — Wrought

UNS

UNS Alloy No.	Cu ⁽¹⁾ (Incl.Ag)	Pb	Fe	Ni (Incl. Co)	AI	Mn	Si	Zn	Sn	Other Named Elements
C63400	Rem.	.05	.15	.15	2.6-3.2	_	.25–.45	.50	.20	.15As
C63600	Rem.	.05	.15	.15	3.0-4.0	_	.7–1.3	.50	.20	.15As
C63800	Rem.	.05	.20	.20	2.5–3.1	.10	1.5–2.1	.8		.25–.55Co
C64200	Rem.	.05	.30	.25	6.3–7.6	.10	1.5–2.2	.50	.20	.15As
C64210	Rem.	.05	.30	.25	6.3–7.0	.10	1.5–2.0	.50	.20	.15As

European

CuAl6Si2Fe Re	em 🗕	0.5-0.7		6.0-6.4		2.0-2.4		 —
CuAl7Si2 Re	em 🗕	1.0-3.0	—	7.3-7.6	I	1.5-2.2		—

⁽¹⁾Cu + sum of named elements, 99.5% min.

⁽²⁾Not including Co.

Table 20 Aluminum Bronzes with silicon for low magnetic permeability - Cast

0110	0110
------	------

UNS Alloy No.	Cu	Pb	Fe	Ni (incl. Co)	AI	Mn	Si	Zn	Sn	Other Named Elements
C95600	88.0 min ⁽¹⁾		_	.25	6.0-8.0	_	1.8–3.2		—	—
⁽¹⁾ Cu ·	+ sum of nam	ned el	ements (99.0% m	in					

Cu + sum of named elements, 99.0% min.

Table 21 Manganese Aluminum Bronzes, Cast

UNS

UNS Alloy No.	Cu	Pb	Fe	Ni (incl. Co)	AI	Mn	Si	Zn	Sn	Other Named Elements
C95700	71.0min. ⁽²⁾	_	2.0-4.0	1.5-3.0	7.0–8.5	11.0–14.0	.10	-		—
C95710	71.0min. ⁽²⁾	.05	2.0-4.0	1.5–3.0	7.0–8.5	11.0–14.0	.15	.50	1.0	.05P
C95720	73.0min. ⁽²⁾	.03	1.5–3.5	3.0–6.0	6.0–8.0	12.0–15.0	.10	.10	.10	.20Cr

European

CuMn10Fe3Ni3-C 68.0-77.0	0040				
	2.0-4.0	7.0-9.0	8.0-15.0		

(1) Cu + sum of named elements, 99.0% min.

Cu + sum of named elements, 99.5% min. (2)

Available Publications on Aluminum Bronzes, including help available on websites.

H. J Meigh, 'Cast and Wrought Aluminum Bronzes - Properties, Processes and Structure', Institute of Materials, London, 2000, 404pp.

P J Macken and A A Smith, 'The Aluminum Bronzes - Properties and Production Processes' CDA Publication No 31, second edition 1966, Copper Development Association, St Albans, 263pp.

http://www.cda.org.uk/Megab2/corr_rs/pub31/default.htm

Corrosion

Aluminum Bronze Alloys - Corrosion Resistance Guide, Publication No 80, 26 pages of invaluable data on recommended service environments. http://www.cda.org.uk/Megab2/corr rs/pub80/default.htm

nttp://www.cda.org.uk/megab2/corr_rs/pub80/default.ntm

Copper & Copper Alloy Corrosion Resistance Database

http://protection.copper.org/

Corrosion Resistance of Copper and Copper Alloys (Large Table), CDA No 106

http://www.cda.org.uk/Megab2/corr_rs/corrosio.htm

Properties

http://properties.copper.org/servlet/com.copper.servlet.CDAPropertiesSelectionServlet

Aluminum Bronze Alloys - Technical Data, Publication No 82, 90 pages of tabulated mechanical and physical properties.

http://www.cda.org.uk/Megab2/corr_rs/pub82/default.htm

Property Data - Wrought Alloys

http://www.cda.org.uk/Megab2/corr_rs/pub82/sec2.htm

Property Data - Cast Alloys

http://www.cda.org.uk/Megab2/corr_rs/pub82/casts1.htm

Collation of Data Comparing Properties of Aluminum Bronze with Cast Stainless Steels and Ni-Resist in Offshore Sea Water Environments

http://www.cda.org.uk/Megab2/corr_rs/pub115/default.htm

Welding Aluminum Bronzes, Publication No 85, 8 pages of useful guidance.

http://www.cda.org.uk/Megab2/corr_rs/pub85/default.htm

Suitability of joining techniques

http://properties.copper.org/servlet/com.copper.servlet.CDAFabPracticesSelectionServl et

Microstructures

http://microstructure.copper.org/al_bronzes.htm

Designing Aluminum Bronze Castings, a 7-page reprint of data from an article by H. J. Meigh

http://www.cda.org.uk/Megab2/corr_rs/pub81/default.htm

Wear Resistance

Resistance to Wear of Aluminium Bronzes, H J Meigh

http://www.cda.org.uk/Megab2/corr_rs/allybrwe/default.htm

Uses

http://properties.copper.org/servlet/com.copper.servlet.CDACategoryUsesServlet

Corrosion Resistant Fasteners

http://www.cda.org.uk/Megab2/corr_rs/is34/default.htm

Search the Copper Data Center Database

http://www.csa.com/copperdata/

Other Information

http://www.copperinfo.com/

Aluminum Bronze References

http://www.cda.org.uk/Megab2/corr_rs/allyb4in/aluminiu.htm

(Also included in full, below)

References

(This list was compiled by H. J. Meigh as part of his research for his book on Aluminum Bronzes published by The Institute of Materials.)

Current publications of the Copper Development Association, Inc. (CDA) may be obtainable from the organization at <u>http://www.copper.org</u>. CDA-UK Publications can be obtained from Copper Development Association, Verulam Industrial Estate, 224 London Road, St Albans, Herts AL1 1AQ, <u>http://www.cda.org.uk/</u>. Publications by the International Copper Association (ICA) or its predecessor, the International Copper Research Association (INCRA), may be obtainable from ICA by visiting <u>http://www.copperinfo.com</u>, or from the European Copper Institute (ECI), <u>http://www.eurocopper.org/</u>. To access CDA's extensive database of copper literature, visit <u>http://www.csa.com/copperdata/</u>.

P. Aaltonen, K. Klemetti and H. Hanninen - "Effect of tempering on corrosion and mechanical properties of cast aluminium bronzes" - *Scand. J. Metall, 1985, <u>14</u>, 233-242.*

Z. Ahmad and P. Dvami - "The effect of alloying additions on the optimisation of corrosion resistance and mechanical properties of alpha and beta aluminium bronzes" - *Paper from 6th International Congress on Metallic Corrosion, Books, Sydney, 1975, 28 pages.*

S. Alam, R. I. Marshall and S. Sasaki - "Metallurgical and Tribological Investigations of Aluminum Bronze bushes made by a novel centrifugal casting technique" - *Tribol. Int., 1996, <u>29</u>, No 6, 487-492.*

S. Alan and R. I. Marshall. - "Testing performance of various bronze bushes" - *J. Appl. Phys.* 1992. <u>25</u>, 1340-1344.

W. O. Alexander - "Copper-rich Nickel-Aluminum-Copper Alloys II. The Constitution of the Copper-Nickel rich alloys" - *J Inst. Met.*, *1938*, <u>63</u>, *163-83*

A. Al-Hashem and H. M. Shalaby - "The role of Microstructure on the Cavitation Corrosion Behaviour of cast Nickel-Aluminum Bronze" - *Natl. Assn. of Corr. Eng. Report No 283, March 1995*.

A. Al-Hashem, P. G. Caceres, W. T. Riad and H. M. Shalaby - "Cavitation corrosion behaviour of cast nickel aluminum bronze in sea water" - *Corrosion (US), 1995, 51, (5), 331-342*

Anonymous - "The making and casting of aluminum bronze" - *Brass World, 1911, <u>7</u>, 100-102*

Anonymous - "New wear resistance data for aluminum bronze" - *Mater. Eng., Apr. 1972, 62 (4), P 50.*

Anonymous - "Aluminum Bronze Alloys for Industry" - CDA (UK) Publication No 83,8pp, March 1986

Anonymous - "Welding of Aluminium Bronzes" - CDA (UK) Publication No 85, 8pp, 1988

Anonymous - "Cost-effective Manufacturing: Copper Alloy Bearings - CDA (UK) Publication No TN45, 28pp, December 1992

D. Arnaud - "Thermal analysis of copper alloys" - Trans AFS, 1970, 78 25-32

D. Arnaud - "Étude des caractéristiques mécaniques et de la limite d'endurance des cupro-aluminium" (Study of the mechanical characteristics and of the endurance limit of cupro-aluminum alloys) - *Fonderie, Oct. 1976, <u>13</u>, No 5, 681-693.*

D. Arnaud - "The elevated temperature properties of cast copper alloys" - *INCRA Report., Apr. 1972, Project No 182, pp 36.*

N. C. Ashton - "The production technology of aluminium bronze plate, bar, fasteners and welding" - Papers presented at a symposium on "Copper and copper alloy semi products", Bombay, Indian Copper Infom. Ctr., Calcutta, Apr. 1980.

D. J. Astley and J. C Rowlands - "Modelling of bi-metallic corrosion in sea water systems" - *Brit. Corr. J., 1985, <u>20</u>, No 2, 90-94*

B. G Ateya, E A Ashour and S. M Sayed - "Stress corrosion behaviour of aluminium bronze in saline water" - *Corrosion, January 1994.*

J. P. Ault - "Erosion Corrosion of Nickel-Aluminum Bronze in Flowing Seawater" - *Natl. Assn. of Corr. Eng. Report No 281, March 1995.*

P. De Baets - "Comparison of the wear behaviour of six bearing materials for a heavily loaded sliding system in Sea water" - *Wear, Jan 1995, <u>180</u>, No 1-2, 61-72.*

J. T. Barnby, E. A. Culpan, A. E Morris, L. J Hussey, M S Atherton and D. M Rae - "The fracture resistance of nickel aluminum bronze tubes" - *Int. J. Fract., Oct. 1977, <u>13</u>, No 5, 681-693.*

J. A. Beavers, G H. Y Koch and W. E Berry - "Corrosion of metals in marine environments - a state-of-the-art report" - *Reports, July 1986, Report No MCIC-86-50, pp 8-1/8-79.*

E. Belkin - "Cast Ni-containing Aluminum Bronze Properties and Microstructure" - *Modern Castings*, 1961, <u>40</u>, August, 87-97.

N. V. Belyaev - "Fatigue strength of welded joints in complexly alloyed aluminum bronzes" - *Weld. Int'l., 1989, <u>3</u>, No 5, 386-388.*

R. M. Bentley and D. J. Duquette - "The effect of environment and applied current and potential on the corrosion fatigue properties of an as-cast duplex aluminum bronze alloy." - *INCR Report, Project No 241, Nov. 1979, pp 112.*

R. E. Berry - "Contribution to discussion on the control of quality on the production of wrought non-ferrous metals and alloys" - *J. Inst. Met.* 1954-55, 83, 357-58.

A. W. Blackwood and N. S. Stoloff - "The mechanism of stress corrosion cracking in Cu-Al alloys" - *ASM Trans. Q., 1969, 62 (3), 677-689.*

A. J Bradley et al - JISI, 1940, <u>141</u>, 99

J. N. Bradley - "Recent developments in copper-base alloys for naval marine applications" - *Int. Met. Rev. 1972, <u>17</u>, 81-99*

P. Brezina - Giessereiforschung, 1970, (2) 81

P. Brezina - Sulzer Tech. Rev., 1972, Research No 1, 29-36.

P. Brezina - *Proc. Conf. "Aluminum Bronzes - a state of the art", Leoben, Austria, April* 1977.

P. Brezina - "Heat treatment of complex aluminum bronzes" - *Internat. Met. Reviews,* 1982, Vol 27, No 2.

S. C. Britton - "The Corrosion of Copper and Some Copper Alloys in Atmospheres Highly Polluted with Coal Smoke" - *J. Inst. Metals*, *1941*, <u>*67*</u>, *119-33*.

L. Brown "Joining of Copper and Copper Alloys", *CDA (UK) Publication No 98, 44pp, September 1994*

C. V. Brouillette - "Corrosion Rates in Port Hueneme Harbour." - *Corrosion, August 1958,* <u>*14,,*</u> *352t-6t.*

H. F. Brown - "The Application of Corrosion-Resisting Materials to Railroad Electrical Construction" *Assn. Amer. Railroads, 1950.*

C. L. Bulow - "Corrosion and Biofouling of Copper-Base Alloys in Sea Water" - *Trans. Electrochem. Soc.*, *1945, <u>87</u>, 319-52.*

B. Bhushan and B. K. Gupta - *"Handbook of Tribology: Materials, Coatings and Surface Treatments" - McGraw-Hill, New York, 1991.*

H. S. Campbell - "Aluminium Bronze Alloys Corrosion Resistance Guide", *CDA (UK) Publication No 80, 27pp, July 1981*

R. J. T. Caney - "Corrosion Resistant Aluminium Bronze" - *Australasian Engineer*, *June 1954*, <u>46</u>, 54-69.

H. C. H. Carpenter and C. A. Edwards of the National Physical Laboratory, Teddington, England - "Eighth Report to the Alloys Research Committee: on the properties of some alloys of aluminum and copper" - *The Institution of Mechanical Engineers" - Jan 1907.*

P. Collins and D. J. Duquette - "Corrosion fatigue behavior of a duplex aluminum bronze alloy". *Corrosion (US), Apr. 1978, <u>34</u>, No 4, 119-124.*

J. F. G. Conde and J. C. Rowlands - "Copper base alloys in ship and marine applications" - *Papers presented at Copper '83, The Metal Soc. London, Nov 1983, No 34, pp 34.1-34.13.*

M. Cook, W. P. Fentiman and E. Davis - "Observations on the Structure and properties of Wrought Copper-Aluminum-Nickel-Iron Alloys" - *J. Inst. Met., 1951-52, <u>80</u>, 419-29.*

D. J. H. Corderoy and N .Ono - "The work hardening of copper-aluminum alloys" -Proceedings of the 6th Int'I. Conf., Melbourne, Aug 1982, Books, pp 941-946, Pergamon Press, NY 1983.

W. M. Corse and G. F. Comstock - "Some copper-aluminum-iron alloys" - *Transaction Am. Inst. Metals, P119, 1916.*

L. P. Costas - "Atmospheric corrosion of copper alloys exposed for 15 to 20 years" - Paper from Atmospheric Corrosion of Metals, Report No ASTM STP-767, Jun. 1982, 106-115.

J. B. Cotton and B. P. Downing - "Corrosion Resistance of Titanium to Sea Water" - *Trans. Inst. Marine Eng., 1957, <u>69</u>, August, 311-19.*

A. Couture, M. Sahoo, B. Dogan and J. D. Boyd - "Effect of heat treatment on the properties of Mn-Ni-Al Bronze Alloys" - *Trans. AFS, 1987, <u>95</u>, 537-552.*

R. A. Cresswell - "Development of the Tungsten-Arc Cutting Process" - *Brit. Welding J., August 1958, <u>5</u>, 346-55*

W. I. J. Crofts, D. W. Townsend and A. P. Bates - "Soundness and Reproducibility of Properties of Sand-Cast Complex Aluminium Bronzes" - *Brit. Foundryman, 1964, <u>57</u>, 89-103; disc. - Brit. Foundryman, 1964, 502-3*

W. I. J. Crofts - "The influence of aluminum, iron, nickel and manganese on the tensile properties of complex aluminium bronzes" - *Austr. Inst. Metals 1965, <u>10</u>, No 2, 49*

J. Cronin and J Warburton, - "Amplitude-Controlled Transitions in Fretting: the Comparative Behaviour of Six Materials" - *Tribol. Inst. 21, 309-315, Dec. 1988, ISSN: 0301-679X*

E. A. Culpan and J. T. Barnby - "The metallography of fracture in cast nickel aluminum bronze" - *J. Mater. Sci., Feb 1978, <u>13</u>, No 2, 323-328.*

E. A. Culpan and G. Rose - "Corrosion behaviour of cast nickel-aluminium bronze in sea water" - *Br. Corros. J.* 14, (3), 160-166, 1979, *ISSN:* 0007-0599

E. A Culpan and A. G. Foley - "The detection of selective phase corrosion in cast nickel aluminum bronze by acoustic emission techniques" - *J. Mater. Sci., Apr. 1982, <u>17</u>, No 4, 953-964.*

C. P. Dillon and Associates - "Copper Alloys in Alkaline Environments" - USA Mater Perform., Feb 1996, <u>35</u>, No 2., p 97.

K. Drefahl, M. Kleinau and W. Steinkamp - "Creep behaviour of copper and copper alloys as design criteria in pressure vessel manufacture" - *J. Test Eval.*, Sept. 1985, <u>13</u>, *No 5, 329-343.*

B. Dubois, G. Ocampo, G. Demiraj and G. Bouquet - "Mechanical properties during the tempering of martensitic copper-aluminium alloys" - *Proceedings of the 6th Int'l. Conf., Melbourne, Aug 1982, Books, pp 281-287, Pergamon Press, NY 1983.*

J. O. Edwards and D. A. Whittaker - "Aluminum Bronzes containing Manganese, Nickel and Iron: Chemical Composition, Effect on Structure and Properties" - *Trans. A.F.S.*, *1961*, <u>69</u>, 862-72.

E. A. Feest and I. A. Cook - "Pre-Primary Phase Formation in Solidification of Nickel--Aluminum Bronze". (Retroactive Coverage) - *Met. Technol.* 10, (4), 121-124, Apr.1983, *ISSN:* 0307-1693

R. J. Ferrara and T. E. Caton - "Review of de-alloying of cast aluminum bronze and nickel aluminum bronze alloys" - *Mater. Performance, Feb 1982, <u>21</u>, No 2, 30-34.*

R. Francis and C. R. Maselkowski - "The effects of chlorine on materials for sea water cooling systems" - *BNF Metals Technology Centre. Wantage. Oxfordshire, May 1985.*

F. Gaillard and P. Weill - "Identification des phases dans le cupro-aluminium allié" - *Me. Sci. Rev. Met., 1965, <u>62</u>, 591*

W. A. Glaeser - "Wear properties of heavy loaded copper-base bearing alloys" - *JOM*, *Oct 1983*, <u>35</u>, *No 10*, 50-55.

W. A. Glaeser - "Materials for Tribology" - *Elsevier, Tribology Series 20, 1992*

S. Goldspiel, J. Kershner and G. Wacker - "Heat Treatment, Microstructure and Corrosion Resistance of Aluminum Bronze Castings" - *Modern Castings, Jan 1965*, <u>47</u>, *818-823*.

E. Gozlan and M. Bamberger - "Phase transformations in permanent-mould cast Aluminum Bronze" - *J. Mater. Sci, 1988, <u>23</u>, No 9, 3558-3562.*

Gronostajski, Jerzy; Ziemba, Henryk - "The Effect of High-Temperature Deformation of BA1032 Aluminum Bronze on its Structure" - *Rudy Met. Niezelaz.* 23,(5), 218-222 *May* 1978 *ISSN:* 0035-9696

L. Guillet - "Étude théoretique et industrielle des alliages de Cuivre et d'Aluminium" - *Revue de Métallurgie, 1905,568-571*

L. Guillet - "Les bronzes d'aluminium au silicium" - *Revue de Métallurgie XX, p* 771, 1923

L. Habraken, C Rogister, A Davin and D Coutsouradis - "Eine neue anlaufbeftandigere Kupferlegienrung" - *Metal, 1969, <u>23</u>, 1148-1155*

A. P. C. Hallowes and E. Voce - "Attack of Various Superheated Steam Atmospheres upon Aluminum Bronze Alloys" - *Metallurgia*, *1946*, *34*, *119-22*.

M Hansen and K Anderko - "Constitution of Binary Alloys" - *McGraw-Hill, New York, 1958.*

F. Hasan, A Jahanafrooz, G. W. Lorimer and N. Ridley - "The Morphology, Crystallography and Chemistry of Phases in as-cast Nickel-Aluminum Bronze" - *Met. Trans. A Vol. 13A, Aug 1982 - 137.*

F. Hasan, G. W. Lorimer and N. Ridley - "Tempering of Cast Nickel--Aluminum Bronze" - *Met. Sci.* 17, (6), 289-295, June 1983, ISSN: 0306-3453

F. Hasan, J. Iqbal, and N. Ridley - "Microstructure of As-Cast Aluminum Bronze Containing Iron" - *Mater. Sci. Technol.* 1, (4), 312-314, Apr. 1985, ISSN: 0267-0836

F. Hasan, G. W. Lorimer and N Ridley - "Phase Transformations During Welding of Nickel--Aluminum Bronze" - *The Institute of Metals, 1 Carlton House Terrace, London SW1Y 5DB, UK, 1988 131-134*

F. Hasan, G. W. Lorimer and N. Ridley - "Phase Transformations During Welding of Nickel--Aluminum Bronze" - *The Institute of Metals, 1 Carlton House Terrace, London SW1Y 5DB, UK, 1988 131-134*

O. Hindbeck - "Resistance to Wear of Copper and Copper Alloys." - Paper read at 4th Int'l. Mech. Eng. Congress, Stockholm, June 1952.

W. Hirst and J. K. Lancaster - "Surface Film Formation and Metallic Wear" - *J. Appl. Phys., September 1956, <u>27</u>, 1057-65.*

F. Hudson - "High Duty Brasses and Bronzes Available to the Engineer" - *Metallurgia*, *1937*, <u>*16*</u>, *195-8*; *1936*, <u>*17*</u>, *61-64*.

I. M. Hutchings - "Tribology: Friction and Wear of Engineering Materials" - *Edward Arnold, London, 1992*

J Iqbal, F Hasan and G W Lorimer - "The characterisation of phases and the development of microstructure in an as-cast silicon-aluminium bronze" - *Unpublished, University of Manchester/UMIST. (circa 1985)*

J. Iqbal, F. Hasan and G. W. Lorimer - "The development of microstructure and characterisation of phases in an as-cast copper-manganese-aluminium alloy" - *Unpublished, University of Manchester/UMIST. (circa 1985)*

A. Jahanafrooz, F. Hasan, G. W. Lorimer and G. W. Ridley - "Microstructural development in complex nickel aluminum bronzes" - *Met. Trans. A, Oct 1983, <u>14A</u>, No 10, 1951-1956.*

J. Jellison and E. P. Klier - "The Cooling Transformations in the Beta Eutectoid Alloys of the Cu-Al System" *Trans. AIME, 1965, 233, 1694-1702.*

R. L. Jones and J. C. Rowlands - "Recent research and development on copper alloys at Adm, Res, Estab." - *CDA (UK) Papers, 1985, Report No 17, pp 16.*

G. Joseph, R. Perret and M. Ossio - "Corrosion resistance of copper and copper aluminum bronzes" - Copper 87, Vol 1, Physical Metallurgy of Copper, Conference held in Viña del Mar, Chile, Dec 1987, Books, 325-338.

(2) M. Kanamori, S. Ueda, S. Matsuo and H. Sakagughi, - "On the Properties of Cu-Al-Ni-Fe Alloys in Slowly Cooled Castings" - *Nippon Kinzoku Gakkai-Si, 1960, <u>24</u>, 5, 265-8.*

(3) M. Kanamori, S. Ueda, and S. Matsuo - "On the Corrosion Behaviour of Copper-Aluminum-Nickel-Iron Cast Alloys in Sea Water" - *Nippon Kinzoku Gakkai*, 1960, <u>24</u>, 5, 268-71.

(1) M. Kanamori, S. Ueda and S. Matsuo. - "Nickel Aluminum Bronze for Marine Propeller Alloys, I Structure, II Mechanical Properties, III Effect of other Alloying Elements" - *Nippon Kinzoku Gakkai-Si*, 1960, <u>24</u>, 4, 201-5, 205-9, 209-13. (In Japanese.)

A. H. Kasverg and D. J. Mack - "Isothermal Transformation and properties of a Commercial Aluminum Bronze" - *Trans. AIME*, 1951, 191, 903-8

J. McKeown, D. N. Mends, E. S. Bale and A. D. Michae - "The creep and fatigue properties of some wrought complex Aluminium Bronzes" - *J. Inst. Met.* 1954-5, 83, 69-79.

J. F. Klement, R. E. Maersch and P. A. Tully - "Use of Alloy additions to Prevent Intergranular Stress-Corrosion Cracking in Aluminum Bronze" - *Corrosion*, *October 1960*, <u>*16*</u>, *519t-22t*.

W. Körster and T. Gödecke - "Das Dreistoffsystem Kupfer-Mangan-Aluminium" - Z. *Metllkd., 1966, <u>57</u>, 889-901*

E. J. Kubel - "Curbing corrosion in marine environments" - *Adv. Mater. Process, Nov. 1988,* <u>134</u>, *No 5, 29-32, 41.*

J.M. Langham and A.W.O. Webb - "The New High Strength Copper-Manganese-Aluminum Alloys - Their Development, Properties and Applications" - *British Foundryman, 1962, <u>55</u>, June, 246-62.*

T. S. Lee - "Preventing galvanic corrosion in marine environments" - USA Chem. Eng. (New York), April 1985, <u>92</u>, No 7, 89-92.

H. Leidheiser - "Stress Corrosion Cracking of Copper Alloys" - *INCRA Rep. Dec 1985, p18.*

R. E. Lismer - "The properties of some metals and alloys at low temperatures" - *J. Inst Met, May 1960-61, <u>89</u>, 145-61.*

B. Little and P. Wagner - "Micro-biological influenced corrosion in offshore oil and gas systems" - Proceedings of New Orleans Offshore Corrosion Conference, Dec. 1993, MCIC Report No NRL/PP/7333-93-0020, AD-A275 195.

B. J. Little and F. B. Mansfeld - "The Corrosion Behaviour of Stainless Steel and Copper Alloys exposed to Natural Sea water" - *Werks. Korros., July 1991, <u>42</u>, No 7, 331-340.*

D. M. Lloyd, G. W. Lorimer and N. Ridley - "Characterisation of Phases in a Nickel--Aluminum Bronze" - *Met. Technol.* 7, (3), 114-119 Mar. 1980 ISSN: 0307-1693

G. W. Lorimer, F. Hasan, J. Iqbal and N. Ridley - "Observations of Microstructure and Corrosion Behaviour of Some Aluminium Bronzes" - *CDA Conference "Copper alloys in marine environments", Paper 1, Birmingham, Mar. 1985*

G. W. Lorimer, F. Hasan, J. Iqbal and N. Ridley - "Observation of Microstructure and Corrosion Behaviour of Some Aluminium Bronzes" - *Br. Corros. J.* 21, (4), 244-248, 1986, ISSN: 0007-0599

S. Lu, A. Wu and S. Zhou - "The hardening of complex aluminium bronze by heat treatment" - Copper 91, Vol 1, Economics and Applications of Copper, Intern. Symposium, Ottawa, Aug 1991, 211-220, Pergamon Press, Elmsford NY.

C McCombe - "Aluminum Bronze: a Victorian Wonder Metal" - *Foundry Trade Journal, March 1986*

P. J. Macken and A. A. Smith - "The Aluminium Bronzes" *CDA (UK) Publication No 31 1966,* 263pp

F. Mansfeld, G. Liu, H. Xia, C. H. Tsai and B. J. Little - "The corrosion behaviour of Copper Alloys, Stainless Steels and Titanium in Sea water." - *Corros. Sci, Dec. 1994,* <u>36</u>, *No 12, 2063-2095.*

D. Medley, Scotforge, Spring Grove, USA - Private communication (and indirectly from Baltimore Speciality Steels) - *June 1997*

C. H. Meigh - "The Practical Applications of Aluminium Bronze" - *Book, McGraw-Hill Publishing Co Ltd, 1941*

H. J. Meigh - "Designing aluminium-bronze castings" - *Engineering, August 1983, Technical File No 116.*

J. R. Moon and M D Garwood - "Transformation during continuous cooling of the β phase in copper-aluminum alloys" - *JIM*, *1968*, <u>*96*</u>, *17*.

J. S. Msahana, O. Vosikovsky and M. Sahoo - "Corrosion fatigue behaviour of nickel aluminium bronze alloys" - *Canada Met. Q. , Jan-Mar. 1984, <u>23</u>, No 1, 7-15.*

J. A. Mullendore and D. J. Mack - "The Iron-Rich Phase in Aluminum Bronze" *Trans. AIME*, <u>212</u>, 1958, 232-53.

G. S. Murgatroyd - "Effects of Composition and process variables on cast structures of aluminium bronzes" - *Unpublished thesis for Master of Science Degree, University of Birmingham, 1975*

A. J. Murphy - "Contribution to discussion on The Resistance of Some Special Bronzes to Fatigue and Corrosion Fatigue" - *J. Inst. Met.*, 1937, <u>60</u>, 154-7.

I. Musatti and L. Dainelli - "Influence of Heat Treatment on the Fatigue and Corrosion Resistance of Aluminum Bronze" - *Alluminio, 1935, <u>4</u>, 51-63.*

T. M. Mustaleski, R. L. McCaw and J. E. Sims - "Electron beam welding of nickelaluminium bronze" - *Weld J., July 1988, <u>67</u>, No 7, 53-59.*

J. W. Oldfield and G. L. Masters "Collation of data comparing properties of aluminium bronze with cast stainless steels and Ni-resist in offshore sea water environments", *CDA (UK) Publication No 115,36pp, June 1996.*

H. R. Oswald and P. Sury - "On the corrosion behaviour of individual phases present in aluminium bronzes" - *Corros. Sci. (UK), Jan 1972, 12 (1), 77-90*

M. A. Phoplonker, J. Byrne, T. V. Duggan, R. D. Scheffel and P. Barnes - "Nearthreshold fatigue crack growth in and aluminium bronze alloy" - *Paper from Fatigue of Engineering Materials and Structures, Vol. 1, Books, 1986, Report no Paper C277/86, 137-144.*

R. A. Poggie, J. J. Wert, L. A. Harris, Smith and Nephew Richards - "The effects of surface oxidation and segregation on the adhesional wear behaviour of aluminium bronze alloys" - *J. Adhes. Sci, Technol., 1994, <u>8</u>, No 1, 11-28.*

W. Pool and J. L. Sullivan - "The wear of aluminum bronze on steel in the presence of aviation fuel" - ASLE Transactions <u>22</u> (1977) 154-161

W. Pool. and J. L. Sullivan - "The role of aluminum segregation in the wear of aluminum bronze-steel interfaces under conditions of boundary lubrication" - *ASLE Transactions* 23 (1980) 401-408

B. J. Popham - "Copper-nickel and aluminium bronze alloys: forming and fabrication" - *Métalurgie (Mons, Belgium), Apr. 1983, <u>50</u>, No 4, 168-171.*

L. E. Price and G. J. Thomas - "Oxydation resistance in copper alloys" - *J. Inst. Met. 1938, 63, 21-28.*

E. Rabald - "Corrosion Guide", Second Edition - Elsevier Publishing Co, Amsterdam-London-New York 1965

A. A. Read and R. H. Greaves - "The influence of nickel on some copper-aluminum alloys" - *J Inst. of Metals, XI, P 169, 1914.*

J. V. Reid and J. A. Schey - "Adhesion of copper alloys" - *Wear* <u>104</u> (1985) 1-20 J. V. Reid and J. A. Schey - "The effect of surface hardness on friction" - *Wear* <u>118</u> (1987) 113

H. Rininsland and E. Wachtel - "Über den Aufbau und die magnetischen Eigenschaften von festen und flüssigen Kupfer-aluminium-legierungen mit Zusatzen von Übergangsmetallen" - *Giesserei-forschung*, *1970*, <u>3</u>, *129-142*.

W. Rosenhain and C. A. H. Lantsberry of the National Physical Laboratory, Teddington, England - "Ninth Report to the Alloys Research Committee: on the properties of alloys of copper, aluminium and manganese" - *The Institution of Mechanical Engineers" - 21 Jan 1910.*

J. C. Rowlands - "Studies of the preferential phase corrosion of cast nickel-aluminium bronze in sea water"- *Metal Corr., Books, 1981, <u>2</u>, 1346-1351.*

K. Rutkowski - "Cu-Al-Mn and Cu-Mn-Al Casting Alloys with Ni and Fe Additions" *Modern Castings*, 1962, <u>41</u>, February, 99-116.

S. Sarker and A. P. Bates - "Impact resistance of sand-cast aluminium bronze BS 1400 AB2" - *British Foundryman 1967, <u>60</u>, 30*

W. J .Schumacker - "Wear and galling can knock out equipment" - *Chemical Engineering (New York), May 1977*

W. J. Schumacker - Private communication to E. E. Denhart, Manager-Stainless Steel Research and Technology, Armco- Feb 1980.

A. Schussler and H. E. Exner - "The corrosion of the nickel-aluminum bronzes in sea water - I. Protective layer formation and the passivation mechanism - II. The corrosion mechanism in the presence of sulphide pollution" - *Corros. Sci, 34, (11), 1993, 1793-1815.*

H. M. Shalaby, A. Al-Hashem, H. Al-Mazeedi and A. Abdullah - "Field and Laboratory Study of Cavitation Corrosion Behaviour of cast Nickel-Aluminium Bronze" - *Br. Corr. J., 1995,* <u>30</u>, *No 1,* 63-70

Z .Shi, Y. Sun, A Bloyce and T. Bell - "Un-lubricated rolling-sliding wear mechanisms of complex aluminum bronze against steel. - *Wear 193, (2), 235-241 May 1996 ISSN:0043-1648.*

E. S. Sperry - "Aluminum bronze and what can be done with it; its good and bad qualities" - *Brass World, Jan. 1910, <u>6</u>, No 1, 3-7.*

M. S. Stamford - "Copper alloys for diecasting" - *Br. Foundryman, May 1980, <u>73</u>, No 5, 146-148.*

J. L. Sullivan and L. W. Wong - "Wear of aluminum bronze on steel under conditions of boundary lubrication" - *Tribol. Int.* <u>18</u> (1985) 275-281

J. L. Sullivan - "Boundary lubrication and oxidational wear" - *J. Physics, D* <u>19</u> (1986) 1999

P. J. Le Thomas, D. Arnaud and A. Lethuiller - "L'enrouillement des cupro-aluminium au fer" - *Mém. Sci. Rev. Métall. 1960, <u>57</u>, 313-323*

R. Thomson - "Charpy Impact Properties of Bronze Propeller Alloys" - *Modern Castings April 1968, <u>53</u>, 189-199*

C. H. Thornton - "Aluminium Bronze Alloys Technical Data" by - CDA (UK) Publication No 82, 91pp, January 1986

W. Thury and W. Meyer - "The properties of cast cobalt-bearing aluminum bronzes" - *INCRA Report No PE-13, Sept. 1971, 29 pages.*

D. F. Toner - "The Nature of Phases in the Copper-Aluminum System" - *Trans. AIME, 1959, <u>215</u>, 223-25.*

A. W. Tracy - "Resistance of Copper Alloys to Atmospheric Corrosion" - A.S.T.M. Symposium on Atmospheric Exposure Tests on Non-Ferrous Alloys, February, 1946.

A. W. Tracy - "Effect of Natural Atmospheres on Copper Alloys: 20-Year Test" - *A.S.T.M. Spec. Tech. Pub., 175, 1955*.

B. W. Turnbull - "The effects of heat treatment on the mechanical properties and corrosion resistance of cast aluminum bronze" - *Corros. Australas., Oct. 1983, <u>8</u>, No 5, 4-7.*

A. H. Tuthill - "Guidelines for the use of Copper Alloys in Sea water" - *Mater. Perform. 1987, <u>26</u>, No 9, 12-22.*

H. H. Uhlig - "The Corrosion Handbook" - sponsored by the Electrochemical Society, New York, John Wiley and Sons Inc., circa 1947.

E. Uusitalo - "Galvanic Corrosion of Copper Alloys and Stainless Steels in Cellulose Wash Waters." *Teknillisen Kemian Aikakauslehti, May 1959, 273-81. (In English.).*

C. Vickers - "Manganese in aluminium bronze" - *Brass World, Jul. 1918, <u>14</u>, No 7, 202-203.*

P. Weill-Couly and D .Arnaud - "Influence de la composition et de la structure des cupro-aluminium sur leur comportement en service" - *Fonderie 322, April 1973, 123.*

P. Weill-Couly - "Welding aluminium bronze castings" - Proc. Int. Conf. on Welding of Castings, Welding Institute, Cambridge, 1, 253-266, 1977

D. Weinstein - "Thermo-mechanical processing and transformation-induced plasticity" - Stanford Research Institute, Report No 7428/6, 1970, to International Copper Research Institute.

P. Wenschot - "The properties of Nickel Aluminum Bronze sand cast ship propellers in relation to section thickness" - *Nav. Eng. J., Sept 1986, <u>98</u>, No 5, 58-69.*

W. L. Williams - "Aluminum Bronzes for Marine Applications" - *J. Amer. Soc. Naval Engineers, August 1957, <u>69</u>, <i>3, 453-61.*

J. H. Woodside - "Report of Investigations to Improve the Wear Resistance of Manganese and Naval Bronze Castings for Naval Service" - US Navy Bur. Ships Welding Engrs. Conference, Naval Res. Lab, April 30 - May 4, 1956, 47-58.

Yuanyuan Li, T. L. Ngai - "Grain refinement and microstructural effects on mechanical and tribological behaviours of Ti and B modified aluminium bronze" - *Journal of Materials Science*, <u>31</u>, 1996, 5333-5338.

A. Yutaka - "The Equilibrium Diagram of Iron-bearing Aluminum Bronze" *Nippon. Kinzoky. Gakkai-Si, 1941, <u>5</u>, No 4, 136-55.*